

ti SERIES CO2 LASER DATA SHEET

MORE AVERAGE POWER FOR HIGH-SPEED MARKING, CUTTING AND ADDITIVE

MANUFACTURING

Industrial CO2 lasers engineered for high performance with higher average power across 9.3 µm, 10.2 µm, and 10.6 µm wavelength options.

FASTER PROCESSING SPEEDS, HIGHER RESOLUTION, AND COMPACT SIZE FOR OPTIMAL OEM INTEGRATION FLEXIBILITY

Maximum power and performance from an air-cooled CO₂ laser is the drive behind our ti Series technology. Using a patented hybrid-unstable resonator design creates a compact laser with excellent beam quality focused to the smallest achievable spot size, delivering the maximum power density on a work surface. The high performance RF circuitry designed specifically to match its compact resonator delivers fast rise times with outstanding square-wave performance. High power, fast pulsing capabilities, and exceptional optical quality are ideally suited for applications where rapid scanning or pulsing of the laser beam is required.



HIGH STABILITY (HS) MODELS

- Available in 60, 80 and 100 Watt models
- Well suited for selective laser sintering (SLS) or various polymers
- Excellent power stability, better than $\pm 2\%$
- Compact footprint and common beam exit across all power levels maximizes OEM integration flexibility



DESIGNED FOR OEMs AND SYSTEM ARCHITECTS

Faster throughput

- Higher than average power rating across 9.3 μm , 10.2 μm , and 10.6 μm wavelength options
- Efficient laser energy delivery with fast rise/fall times

Adds flexibility to OEM machine design

- Similar compact footprint across 60, 80, and 100 Watt models
- Consistent beam exit height across all ti Series lasers makes power upgrades easier
- Choose the most effective and economical cooling option; available in fan or water-cooled models
- Expands laser processing capability with multiple wavelength options

Pulse Model For Heat-Sensitive Materials

- 100 Watts average power and more than 300 Watts peak power
- Broad material processing capability with 9.3 $\mu m, 10.2~\mu m,$ and 10.6 μm wavelength options
- Minimizes Heat Affected Zone (HAZ) with < 60 µs pulse rise times
- Cuts polymer films with a crisp edges and minimal lip melt, essential for modern electronics manufacturing

ti SERIES CO₂ LASER RECOMMENDED APPLICATIONS




60, 80, and 100 W of power and fast rise/fall times ensures clean, crisp cutting. Multiple wavelength options enables cutting across a wide range of materials.




Easily applies permanent alpha numeric codes, bar codes, text, and expiration dates to a variety of packaging materials that will not smear or rub off



The high peak power is essential to minimizing heat build-up and avoid cracking when processing brittle materials such as alumina, ceramic and quartz glass. Excellent beam quality allows for very small features and clean symmetric holes.



Excellent power density stability and a range of power levels make the ti Series High Stability CO₂ lasers the best choice for 3D printing equipment OEMs.




Precise cutting and engraving applications benefit from the ti Series High Stability CO₂ lasers, delivering excellent detail and clean cut edges.



High power density stability and fast rise/ fall times makes the ti Series High Stability lasers an excellent choice for sensitive marking applications, like denim.



Hugh peak power delivers smooth, clean cuts with minimal charring or discoloration. Extremely effective for high fashion textile applications.



Multiple wavelength options and excellent peak power to cut polymer films with crisp edges and minimal lip melt, essential for modern electronics manufacturing.



Optimized wavelengths and excellent poser stability allow precise removal of insulation and coatings without damaging the underlying materials.

ti SERIES CO₂ LASER SPECIFICATIONS

Output Specifications	ti60	ti80	ti100	
Wavelength	9.3 μm, 10.2 μm, 10.6 μm			
Average Output Power ¹	> 60 W	> 80 W	> 100 W	
Power Stability (cold start) ²	±7%			
Power Stability (typical, after 3 min.)	±6%			
Beam Quality (M²)	<1.2			
Beam Diameter ³	2.0 mm ± 0.3 mm			
Divergence (full angle)	< 7.0 mrad			
Ellipticity	<1.2			
Polarization	Linear (Vertical)			
Rise Time	< 75 µs			
Operating Frequency	0 - 160 kHz			
Power Supply				
DC Voltage Input	48 VDC			
Maximum Current	18.0 A	22.0 A	35.0 A	
Cooling				
Maximum Heat Load	900 W	1200 W	1700 W	
Coolant Temperature	< 40° C (air) 18 - 22° C (water)		Guaranteed with fan shroud (air) < 40° C (air) 18 - 22° C (water)	
Minimum Flow Rate	140 CFM, 2 required (air) 1.0 GPM, < 60 PSI (water)	190 CFM, 2 required (air) 1.0 GPM, < 60 PSI (water)	1.0 GPM, < 60 PSI (water)	
Environmental				
Operating Ambient Temperatures	15 - 40° C			
Maximum Humidity	95%, non-condensing			
Physical				
OEM Air (LxWxH) mm (inches)	571 x 158 x 148 (22.5 x 6.2 x 5.8)		n/a	
Fan (LxWxH) mm (inches)	571 x 196 x 150 (22.5 x 7.7 x 5.9)		571 x 196 x 150 (22.5 x 7.7 x 5.9)	
Water (LxWxH) mm (inches)	584 x 143 x 150 (23 x 5.6 x 5.9)		584 x 143 x 150 (23 x 5.6 x 5.9)	
OEM Air Weight kg (lbs.)	11.6 (25.5)		n/a	
Fan Weight kg (lbs.)	13.1 (28.9)		14.6 (32.1)	
Water Weight kg (lbs.)	11.9 (26.2)		11.9 (26.2)	

^{1 -} Power level guaranteed for 2 years from date of shipment, regardless of operating hours, within recommended coolant flow rate and temperature range.

Please see the manual for the full list of specifications and associated measurement conditions



^{2 -} Measured from cold start as $\pm (P_{max} - P_{min})/(P_{max} + P_{min})$

^{3 -} Measured 1/e² diameter at laser output.

ti SERIES HIGH STABILITY CO₂ LASER SPECIFICATIONS

Output Specifications	ti60-HS	ti80-HS	ti100-HS	
Wavelength	10.6 µm			
Average Output Power ¹	> 60 W	> 80 W	>100 W	
Power Stability (cold start) ²	± 4%			
Power Stability (typical, after 3 min.)	± 2%			
Beam Quality (M²)	<1.2			
Beam Diameter ³	2.0 mm ± 0.3 mm			
Divergence (full angle)	< 7.0 mrad			
Ellipticity	<1.2			
Polarization	Linear (Vertical)			
Rise Time	< 75 µs			
Operating Frequency	0 - 160 kHz			
Power Supply				
DC Voltage Input	48 VDC			
Maximum Current	18.0 A	22.0 A	35.0 A	
Cooling				
Maximum Heat Load	900 W	1200 W	1700 W	
Coolant Temperature	18 - 22° C (water)			
Minimum Flow Rate	1.0 GPM, < 60 PSI (water)			
Environmental				
Operating Ambient Temperatures	15 - 40° C			
Maximum Humidity	95%, non-condensing			
Physical				
LxWxH mm (inches)	544 x 104 x 150 (21.4 x 4.1 x 5.9)			
Water Weight kg (lbs.)		19.0 (42.0)		

^{1 -} Power level guaranteed for 2 years from date of shipment, regardless of operating hours, within recommended coolant flow rate and temperature range.

Please see the manual for the full list of specifications and associated measurement conditions



^{2 -} Measured from cold start as $\pm (P_{max} - P_{min})/(P_{max} + P_{min})$

^{3 -} Measured 1/e² diameter at laser output.

ti SERIES PULSED CO2 LASER SPECIFICATIONS

Output Specifications	ti100P			
Wavelength	9.3 μm, 10.2 μm, 10.6 μm			
Average Output Power ¹	>100 W			
Peal Pulse Power (typical) ²	> 300 W			
Peak Pulse Energy (maximum) ³	130 mJ			
Power Stability (cold start) ⁴	±7%			
Power Stability (typical, after 3 min.)	±3%			
Beam Quality (M²)	< 1.2			
Beam Diameter ⁵ (with 3X expander)	6.5 mm ± 2.0 mm			
Divergence (full angle with 3X expander)	2.2 mrad ± 0.5 mrad			
Ellipticity	<1.2			
Polarization	Linear (Vertical)			
Rise / Fall Time ⁶	< 60 µs/< 100 µs			
Operating Frequency	0 - 100 kHz			
Duty Cycle Range	<50%			
Maximum Pulse Length	500 μs			
Power Supply				
DC Voltage Input	48 VDC			
Maximum Current	60 A			
Pulsed Current	100 A for < 500 μs			
Cooling				
Maximum Heat Load	1700 W			
Coolant Temperature	18 - 22° C (water)			
Minimum Flow Rate	2.0 GPM, < 60 PSI (water)			
Environmental				
Operating Ambient Temperatures	15 - 40° C			
Maximum Humidity	95%, non-condensing			
Physical				
LxWxH mm (inches)	633 x 142 x 150 (24.9 x 5.6 x 5.9)			
Water Weight kg (lbs.)	12.1 (26.7)			

- $1 Power \ level \ guaranteed \ for \ 2 \ years \ from \ date \ of \ shipment, \ regardless \ of \ operation \ hours, within \ recommended \ coolant \ flow \ rate \ and \ temperature \ range$
- 2 Measured at 1 kHz, 10% duty cycle.
- 3 Measured from average power at 100 Hz, 5% duty cycle.
- 4 Measured as $\pm (P_{max} P_{min})/(P_{max} + P_{min})$ from cold start at 5 kHz, 50% duty cycle
- $5 Measured \ 1/e^2 \ diameter \ at \ output \ of \ 3X \ beam \ expander. \ The \ till 00P \ is \ shipped \ with \ a \ beam \ expander \ mounted \ and \ aligned \ to \ the \ faceplate. \ Available \ expansion \ ratios \ are \ 3X, \ 4X, \ and \ 5X.$
- $6-Measured\ at\ 100\ Hz, 5\%\ duty\ cycle.\ Please\ see\ the\ manual\ for\ the\ full\ list\ of\ specifications\ and\ associated\ measurement\ conditions.$

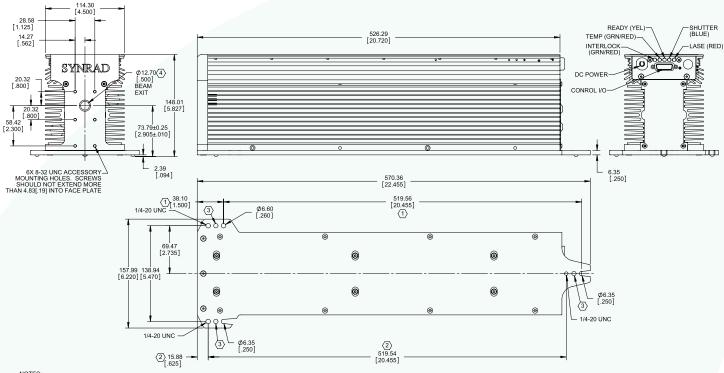
Please see the manual for the full list of specifications and associated measurement conditions



ti SERIES TECHNICAL ILLUSTRATIONS

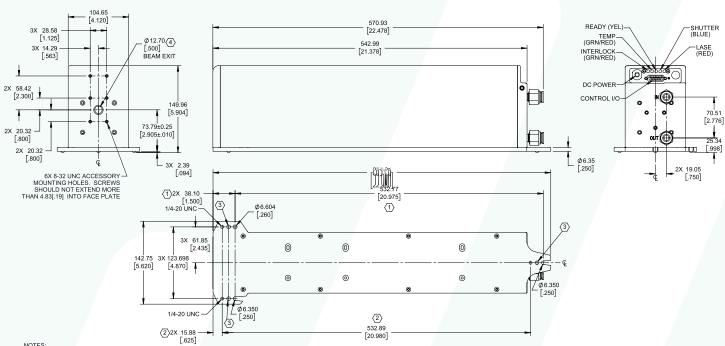
Dimensions are in mm (inches)

AIR-COOLED



- NOTES:
- 1 THIS MOUNTING HOLE PATTERN USED WHEN TOP ACCESS FASTENING DESIRED.
- 2 THIS MOUNTING HOLE PATTERN USED WHEN BOTTOM ACCESS FASTENING DESIRED
- (3) HARDENED BALL MOUNTING POINT, 3X (Ø.250 STEEL BALL).
- 4 BEAM PATH MAY NOT BE CENTERED OR PERPENDICULAR TO FACEPLATE APERTURE.

WATER-COOLED & HIGH STABILITY

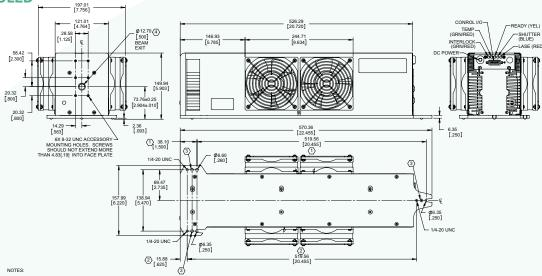


- $\bigcirc{1}$ THIS HOLE PATTERN USED WHEN TOP ACCESS FASTENING DESIRED.
- $\langle 2 \rangle$ THIS HOLE PATTERN USED WHEN BOTTOM ACCESS FASTENING DESIRED.
- (3) HARDENED BALL MOUNTING POINT (Ø.250 STEEL BALL).
- 4 BEAM PATH MAY NOT BE CENTERED OR PERPENDICULAR TO FACEPLATE APERTURE.

ti SERIES TECHNICAL ILLUSTRATIONS

Dimensions are in mm (inches)

ti100 FAN COOLED



- NOTES:

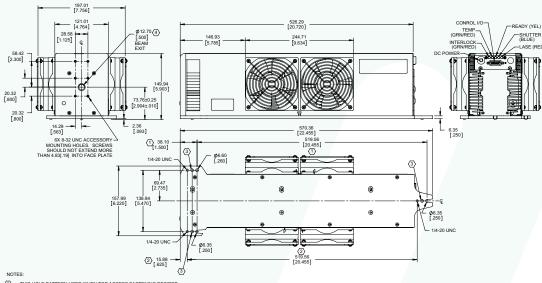
 THIS HOLE PATTERN USED WHEN TOP ACCESS FASTENING DESIRED

 THIS HOLE PATTERN USED WHEN BOTTOM ACCESS FASTENING DES

 HARDENED BALL MOUNTING POINT (Ø.250 STEEL BALL).

 BEAM PATH MAY NOT BE CENTERED OR PERPENDICULAR TO FACEP
- THIS HOLE PATTERN USED WHEN BOTTOM ACCESS FASTENING DESIRED
- BEAM PATH MAY NOT BE CENTERED OR PERPENDICULAR TO FACEPLATE APERTURE.

ti 100P PULSED CO2 LASER



- 1 THIS HOLE PATTERN USED WHEN TOP ACCESS FASTENING DESIRED
- (a) (a) (d) THIS HOLE PATTERN USED WHEN BOTTOM ACCESS FASTENING DESIRED.
- HARDENED BALL MOUNTING POINT (Ø.250 STEEL BALL).

CONTACT US

Americas, Asia Pacific

Novanta Headquarters Bedford, USA P+1-781-266-5700

Photonics@Novanta.com

Europe, Middle East, Africa

Novanta Europe GmbH Wackersdorf, Germany P+4994317984-0

Milan, Italy P+39-039-793-710

Photonics@Novanta.com

China

Novanta Sales & Service Office Shenzhen, China P+86-755-8280-5395

Suzhou, China P+86-512-6283-7080

Photonics.China@Novanta.com

Japan

Novanta Service & Sales Office Tokyo, Japan P +81-3-5753-2460

Photonics.Japan@Novanta.com